

GUANGDONG FUDIANKANG DIESEL GENSET CO., LTD SHENZHEN FUDIANKANG DIESEL GENESET CO., LTD

Tel: 86-13710087995 Email: info@fdkenergy.com

Web: www.fdkenergy.com

DATA SHEET

DIESEL GENERATOR 26KW

MODEL#FDK-CD33/H1

50HZ/1500RPM

CUMMINS MODEL: 4BT3.9G2



General Features:

- All qualified generator sets are subjected to a comprehensive performance test which includes 50% load, 70% load, 100% load, 110% load and to check, verify that all control systems, alarm and shut-down protection.
- Equipped with battery charger and 24V high performance maintenance-free lead-acid starting batteries and connecting cables
- Stainless galvanized zinc plates with strong corrosion-proof.
- Vibration isolators between the engine/alternator and base frame.
- Equipped with industrial silencer and flexible exhaust hose.
- Designed to comply with ISO8528/GB2820.
- Powered by Cummins engine and coupled with Stamford alternator.
- Water jacket preheater, oil heater and double air cleaner, etc. are available.

FDK Diesel Generator Set Data

Genset Model	FDK-CD33/H1
Prime Power	24KW/30KVA
Standby Power	26.4KW/33KVA
Output Frequency / Rated speed	50Hz/1500rpm
Rated Voltage	230V/400V

Engine Make	Cummins	
Engine Model	4BT3.9G2	
Alternator model	Stamford PI144G	
Control System	DSE6020	
Phase	Three	

- (1) **Prime power**: The rating is available for an unlimited of annual operating hours in variable load applications, in accordance with ISO8528-1.A 10% overload is available for a period of 1 hour within 12-hour period of operation, in accordance with ISO 3046-1.
- (2) **Standby power**: The rating is applicable for supplying emergency power in variable load applications for up to 200 hours per year in accordance with ISO8528-1. Overload is not allowed.
- (3) Rated voltage: available with customer requirement.

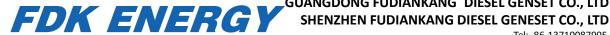
Engine Specifications (DETAILED in APPENDIX)

Engine Model	4BT3.9G2
Engine Manufacturer	Cummins (China
	Dongfeng)
Cylinder quantity	4
Cylinder Arrangement	Vertical in-line
Cycle	Four stroke

Aspiration	Turbo-charged
Bore x Stroke (mm x mm)	102×120
Displacement	3.9L
Compression Ratio	18.0:1
Prime power / Speed (KW/RPM)	36/1500
Standby power/ Speed (KW/RPM)	40/1500







GUANGDONG FUDIANKANG DIESEL GENSET CO., LTD

Tel: 86-13710087995

		Web: www.fdkenergy.com Ema	il: info@fdkenergy.com
Speed governor	Electrical	Fuel Consumption at 100% load	214 at 1500rpm
Piston Speed	6.0m/s	(g/KWh)	
Friction Energy Output	8.2kw	Starter motor	DC24V
Total Lubrication System Capacity (L)	10.9	Alternator	DC24V
Coolant Capacity (L)	7.2	Low idle	950-1050rpm

Alternator Specifications

•			
Alternator model	PI144G	Number of phase	3
Alternator manufacturer	STAMFORD	Rated voltage	400V (Available with
Exciter type	Single bearing, Brushless,		custom requirements)
	Self-excited	Power factor	0.8
Rated output prime power	30 KVA	Voltage regulation NL-FL	≤±1%
Rated speed	1500 rmp	Insulation grade	Н
Rated frequency	50Hz	Protection grade	IP23

Alternator option: Leroy Somer, MECC, Marathon, Engga, Faraday

Control System DSE6020 (DETAILED in INSTRUCTION)

DSE6020 is an advanced control module based on micro-processor, containing all necessary functions for protection of the genset and the breaker control. It can monitor the mains supply, breaker control and automatically start the engine when the mains are abnormal. Accurately measure various operational parameters and display all values and alarms information on the LCD. In addition, the control module can automatically shut down the engine and indicate the engine failure.

FEATURES

- Microprocessor control, with high stability and credibility.
- Monitoring and measuring operational parameters of the mains supply and genset.
- Indicating operation status, fault conditions, all parameters and alarms.
- Multiple protections; multiple parameters display, like pressure, temp. etc.
- Manual, automatic and remote work mode selectable.
- Real time clock for time and date display, overall runtime display, 250 log entries.
- Overall power output display.
- Integral speed/frequency detecting, telling status of start, rated operation, overspeed etc.
- Communication with PC via RS485 OR RS232 interface, using MODBUS protocol.

Soundproof Enclosure Specification

FDK silent generator is designed by professional acoustic engineers based on years of experience. Now we can make the noise of the generator less than 80-85dB(A) at 1m, or 70-75dB(A) at 7m, 60-65dB(A) at 15m.

FEATURES

- Multi-way air intake and exhaust guarantee the power performance of the generator.
- Large-scale impedance combined type silencer effectively reduce noise of the generator.
- Internal high performance rubber damper and flexible materials reduce vibration.
- Base mounted fuel tank supports the generator running for 8 hours.







GUANGDONG FUDIANKANG DIESEL GENSET CO., LTD SHENZHEN FUDIANKANG DIESEL GENESET CO., LTD

Tel: 86-13710087995

Web: www.fdkenergy.com Email: info@fdkenergy.com

Optional

Ger	erator set	Alte	Alternator		Low environment Temp		
	Open generator set		Stamford		Water heater		CHINT
	Silent generator set		Marathon		Oil heater		SCHNEIDER
	Trailer generator set		Mecc Alte		Battery heater		ABB
	ABB MCCB circuit breaker		Leroy Somer				
			Farady				
			Engga				
Fue	Fuel system		trol system	Volta	age	Syn	chronized system
	12hrs base tank		AMF function		415/240V		CHINT Cabinet
	24hrs base tank		ATS control cabinet		400/230V		SCHNEIDER Cabinet
	Dual wall base fuel tank		DSE7320		380/220V		DSE8610 Module
	Outside fuel tank		DSE7510		220/127V	□	COMAQ Module
			GU620A		200/115V		DEIF Module

Dimension & Weight Open

Overall Size:	1900×740×1300
L×W×H (mm)	
Weight (kg)	806

Soundproof Version

Overall Size:	2600×1000×1450
L×W×H (mm)	
Weight (kg)	1380

Sales Promises

- ◆ FDK provides a full line of brand new and high quality products. Each and every unit is strictly factory tested before shipment.
- Quality warranty is according to our standard conditions: 12 months from BL date or 1000 running hours, whichever comes
- ♦ Service and parts are available from FDK or distributors in your location.
- ◆ FDK guarantee use **BRAND NEW & GENUINE MACHINE**.



Dongfeng Cummins Techical Operations



ENGINE MODEL: 4BT3.9-G2

CURVE & DATASHEET: FR92540

FR93763



Generator Engine Performance Data

DONGFENG CUMMINS ENGINE Co.,LTD

Xiangfan, Hubei Province, China http://www.dcec.com.cn

Basic Engine Model:

4BT3.9-G2

FR92540 FR93763

Aspiration:

FR92540 @ 1500 RPM &1800RPM FR93763 @ 1500 RPM &1800RPM

Configuration D382057GX02

Turbochanger

CPL Code CPL: 3115

Revision 2013/6/15

Compression Ratio: 18.0:1

Bore: 102 mm Storke: 120 mm Displacement: 3.9 L

No. of Cylinders: 4

Fuel System: **BYC A/Electronic Governor**

Emission Certification:

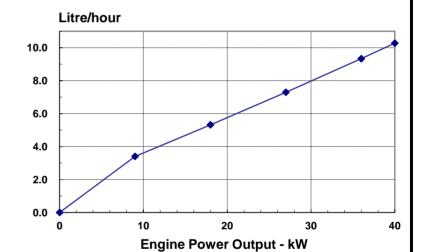
Governor Regulation: ≤5%

All data is based on the engine operating with fuel system, water pump, and 14.8 in H₂O (3.7 kPa) inlet air restriction with 5.98 in (152mm) inner diameter, and with 2.95 in Hg (10 kPa) exhaust restriction with 4.02 in (102 mm) inner diameter; not included are alternator, fan, optional equipment and driven components. Coolant flows and heat rejection data based on coolants as 50% ethylene glycol/50% water. All data is subject to change without notice.

Engine Speed	Standby Power		ne Speed Standby Power Prime Power		Continuous Power	
RPM	kW	HP	kW	HP	kW	HP
1500	40	54	36	48		
1800	44	59	40	54		

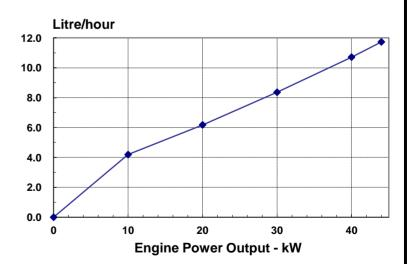
Engine Performance Data @ 1500 RPM

OUTPUT POWER		FUEL CONSUM	//PTION	
%	kW	HP	g/kW.h L/h	
STANDE	BY POW	'ER		
100	40	54	212	10.3
PRIME POWER				
100	36	48	214	9.3
75	27	36	223	7.3
50	18	24	244	5.3
25	9	12	312	3.4
CONTINUOUS POWER				



Engine Performance Data @ 1800 RPM

OUTPUT POWER		FUEL CONSUMPTION		
%	kW	HP	g/kW.h	L/h
STANDE	BY POW	'ER	•	
100	44	59	220	11.7
PRIME F	POWER			
100	40	54	221	10.7
75	30	40.5	230	8.4
50	20	27	255	6.2
25	10	13.5	346	4.2
CONTINUOUS POWER				



Curves shown above represent gross engine performance capabilities obtained and corrected in accordance with GB/T18297 conditions of 100kPa (29.61 in. Hg) barometric pressure, 25°C (77°F) inlet air temperature, and 1 kPa (0.30 in. Hg) water vapor pressure with No.0 diesel fuel.

POWER RATING APPLICATION GUIDELINES FOR GENERATOR DRIVE ENGINES

These guidelines have been formulated to ensure proper application of generator drive engines in A.C. generator set installations. Generator drive engines are not designed for and shall not be used in variable speed D.C. generator set applications.

STANDBY POWER RATING is applicable for supplying emergency power for the duration of the utility power outage. No overload capability is available for this rating. Under no condition is an engine allowed to operate in parallel with the public utility at the Standby Power rating.

This rating should be applied where reliable utility power is available. A standby rated engine should be sized for a maximum of an 80% average load factor and 200 hours of operation per year. This includes less than 25 hours per year at the Standby Power rating. Standby ratings should never be applied except in true emergency power outages. Negotiated power outages contracted with a utility company are not considered an emergency.

CONTINUOUS POWER RATING is applicable for supplying utility power at a constant 100% load for an unlimited number of hours per year. No overload capability is available for this rating.

PRIME POWER RATING is applicable for supplying electric power in lieu of commercially purchased power. Prime Power applications must be in the form of one of the following two categories:

UNLIMITED TIME RUNNING PRIME POWER

Prime Power is available for an unlimited number of hours per year in a variable load application. Variable load should not exceed a 70% average of the Prime Power rating during any operating period of 250 hours.

The total operating time at 100% Prime Power shall not exceed 500 hours per year.

A 10% overload capability is available for a period of 1 hour within a 12 hour period of operation. Total operating time at the 10% overload power shall not exceed 25 hours per year.

LIMITED TIME RUNNING PRIME POWER

Prime Power is available for a limited number of hours in a non-variable load application. It is intended for use in situations where power outages are contracted, such as in utility power curtailment. Engines may be operated in parallel to the public utility up to 750 hours per year at power levels never to exceed the Prime Power rating. The customer should be aware, however, that the life of any engine will be reduced by this constant high load operation. Any operation exceeding 750 hours per year at the Prime Power rating should use the Continuous Power rating.

Above Source From CUMMINS AEB 26.02

FR92540 FR93763 (Continued) Page: 2

-kg 321 -kg·m² 0.143 -mm 373 -mm 163 -RPM 950-1	
kg⋅m² 0.143 mm 373 mm 163	
mm 373 mm 163	
mm 163	
RPM 950-1	
	050
1-3-4-	2
N.m 1356	
kPa 10	
kPa 6.2	
kPa 207	
kPa 345	
°C 121	
litre 10.9	
BYC A Direct I	njection
kPa 13.6	
℃ 70	
litre/hr 30	
litre 7.2	
kPa 35	
kPa 28	
m 14	
℃ 83 - 9	5
kPa 69	
℃ 104 /	100
	-N.m 1356 -kPa 10 -kPa 6.2 -kPa 3.7 -kPa 345 -°C 121 -litre 10.9 -kPa 13.6 -°C 70 -litre/hr 30 -litre 7.2 -kPa 35 -kPa 28 -kPa 28 -m 14 -°C 83 - 9 -kPa 69

FR92540 FR93763 (Continued) Page: 3

ELECTRICAL SYSTEM

Cranking Motor (Heavy Duty, Positive Engagement)volt	12V	24V
Battery Charging System, Negative Groundampere	e 63	40
Maximum Allowable Resistance of Cranking Circuitohm	0.00075	0.002
Minimum Recommended Battery Capacity		
—Cold Soak @ 0 to 32-F (-18 to 0-C)0°F CC	A 625	312

EMISSIONS

Gaseous Emissions per GB 20891-2007, at 1500rpm:

—vveignt-Specific NOxg/kv	۷.h
—Weight-Specific HCg/kV	V.h
—Weight-Specific COg/kV	
—Weight-Specific Particulatesg/kV	۷.h

Gaseous Emissions per GB 20891-2007, at 1800rpm:

—Weight-Specific NOx	g/kW.h
—Weight-Specific HC	-
—Weight-Specific CO	_
—Weight-Specific Particulates	g/kW.h

Fuel Rating Option used for these Data: FR92540 FR93763

Governed Engine Speed	-rpm
Engine Idle Speed	-rpm
Gross Engine Power Output	-kW
Piston Speed	-m/s
Friction Horsepower	-kW
Engine Water Flow to Engine:	-litre/sec.
Intake Air Flow	-litre/sec.
Exhaust Gas Flow	-litre/sec.
Exhaust Gas Temperature	-°C
Radiated Heat to Ambient	-kW
Heat Rejection to Coolant	-kW
Heat Rejection to Fuel	-kW

STANDBY POWER		POWER PRIME POWER	
1800	1500	1800	1500
950-1050	950-1050	950-1050	950-1050
44	40	40	36
7.2	6.0	7.2	6.0
8.2	8.2	8.2	8.2
2.8	2.2	2.8	2.2
54.3	44.9	53.1	43.6
107	108	101	101
373	487	350	463
TBD	TBD	TBD	TBD
35	29	32	25.9
TBD	TBD	TBD	TBD

ALL DATA CERTIFIED WITHIN 5%

TBD = To Be Decided N/A = Not Applicable
All data is subject to change without notice, sorry for inform.
Dongfeng Cummins Engine Co., Ltd.

N.A. = Not Available